Non-Calculator

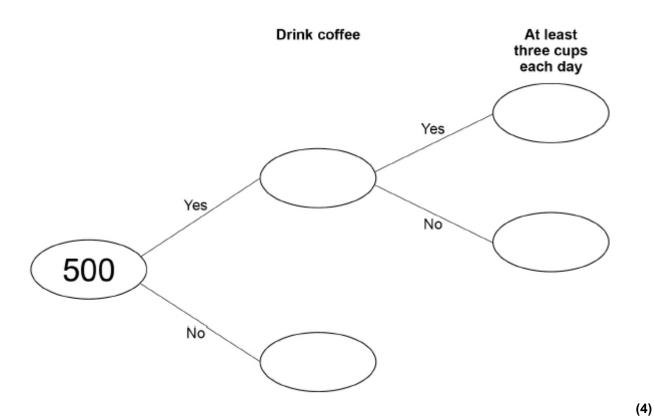
Q1.

500 people are asked if they drink coffee.

9 10 say Yes.

20% of the people who say Yes drink at least three cups each day.

(a) Complete the frequency tree.



(b) What fraction of the 500 people drink at least three cups of coffee each day?
Give your answer in its simplest form.

Answer _

(2) (Total 6 marks)

Q2).						
	There are 25 co 12 are red, 5 are			st are whit	e.		
	A counter is cho	sen at ra	ndom.				
	Work out the pro	obability t	hat it is w	hite.			
			Ans	wer			
							(Total 2 marks)
Q3	A spinner has fo				ner land	ing on A, B or C.	
	Outcome	Α	В	С	D		
	Probability	0.2	0.3	0.15			
	Work out the pro	obability o	of landing	on D.			
			Answ	/er			
							(Total 2 marks)

Q4.

The four possible outcomes of a trial are A, B, C and D.

	А	В	С	D
Probability	0.3	0.25	0.1	

Answer	
What is the probability that the outcome of the trial is A or C?	
Answer	
Answer	(Total

Q5.

A prime number between 300 and 450 is chosen at random.

The table shows the probability that the number lies in different ranges.

Prime number, <i>n</i>	Probability
300 ≤ n < 330	0.16
330 ≤ n < 360	0.24
360 ≤ <i>n</i> < 390	x
390 ≤ <i>n</i> < 420	0.16
420 ≤ <i>n</i> < 450	0.24

	Answer	
Vork out the	probability that the prime number is greater than 390	
	Answer	
here are fou	ır prime numbers between 300 and 330	
ow many pr	ime numbers are there between 300 and 450?	

(2)

(Total 5 marks)

Calculator

Q6.

The sections of a fair spinner are red, white or blue.

(a) The spinner is spun 40 times.

Red	White	Blue	Total
28	9	3	40

Write down the relative frequency of the spinner landing on red.

Answer	
	(1)

(b) The spinner has 10 equal sections.

Work out the most likely number of sections for each colour.

Red	White	Blue	Total
			10

(2) (Total 3 marks)

Q7.

An experiment has four outcomes.

Outcome	Α	В	С	D
Probability	0.1		0.2	0.3

Circle the probability of outcome B.

0.15 0.25 0.4

(Total 1 mark)

0.6

	all the possible out H for heads and T			
000	Trior floado ana T	ioi taiit		
				(Total 2 ma
•				
Ther	re are three types o	f Easte	er eggs.	
	Milk chocolate	M		
	Dark chocolate	D		
	White chocolate	W		
The	eggs come in three	sizes.		
	Small		S	
	Large		L	
	King size		K	
(a)			ations of chocolate type and size.	
	The first one has	been d	lone for you.	
(b)	A box contains ed One egg is chose		umbers of each egg. ndom.	
	What is the proba	bility th	nat a small milk chocolate egg is chosen?	
			Answer	

Q10.

(a) Which of these values could represent a probability? Circle your answer.

-0.2

1.1

8.0

6 5

(1)

(b) A fair ordinary dice is rolled once. Circle the probability of rolling a 3 or a 4

> 1 6

<u>2</u>

3 6

 $\frac{4}{6}$

(1)

(Total 2 marks)

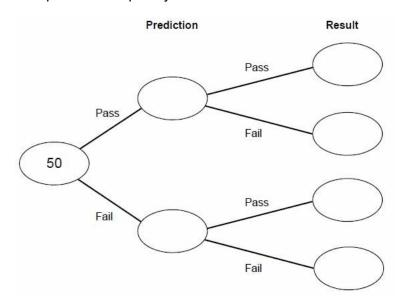
Q11.

50 people took a test.

Before the test, they predicted whether they would pass or fail.

- 30 people predicted they would pass.
- 26 of the people who predicted they would pass did pass.
- 37 people passed altogether.

Complete the frequency tree.



(Total 2 marks)

Q12.

The four possible outcomes of an experiment are A, B, C and D.

P(A) = 0.28

P(B) = 2P(A)

P(C) = P(D)

Work out P(D)

Answer

(Total 3 marks)

Q13.

Jack makes a game for a school fair.

Players can win money by picking a 'Win' ticket from a tub.

A player chooses a tub by picking a blue disc or a red disc out of a bag.

Win £1 for picking a Win ticket from this tub Win £2 for picking a Win ticket from this tub 400 people play the game at the fair. The frequency tree shows some of the outcomes.

(a)	Complete the frequency tree.	(2)
(b)	A player has one go at Jack's game.	
	Use the frequency tree to estimate the probability that the player wins some money.	
	Answer	(2
(c)	Jack makes a profit of £25 from his game.	ν-,
	Work out how much Jack charges players to have a go at his game.	

Answer _____

(3) (Total 7 marks)

Q14.

Here is some information about a group of 20 children.

	Boys	Girls
Left-handed	4	1
Right-handed	7	8

	Answer	
A child is chos	en at random from the group.	
	robability that the child is a girl.	
rom out ino pi	ozazini, marane erina ie a gim	

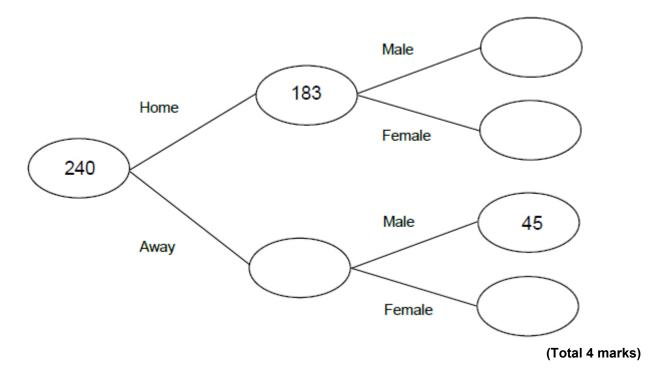
Q15.

240 people go to a rugby match.

183 of the people support the home team. The other people support the away team.

162 of the supporters are male. 45 of the **away** supporters are male.

Complete the frequency tree.



Q16.

Cards with the letters L, M and P are placed next to each other.

(a) List all the possible orders of the letters. One has been done for you.

L	M	Р

(b) The three cards are placed next to each other at random.

What is the probability that L is the middle letter?

Answer _____

(Total 3 marks)

(2)

(1)

Q1	7. The following letter cards are put in a bag.	
	P A R A L L E L	
	A card is picked at random.	
	(a) Write down the probability that it has the letter L on it.	
	Answer	
	(b) Write down the probability that it does not have the letter P on it.	(2
	Answer	
	(Total 4 n	(2
	(10tal 4 li	iai No
Q1	3. Fair spinner A has five equal sections labelled 1, 2, 3, 4, 5. Fair spinner B has five equal sections labelled 6, 7, 8, 9, 10.	
	Each spinner is spun once and the numbers are added.	
	Work out the probability that the total is 12 or more.	

Page 13 of 17

Answer ____

(Total 5 marks)

Q19.

People in a town voted in an election.

The probability a vote was given to a particular party is shown. One value is missing.

Party	Probability
Conservative	0.41
Labour	0.24
Liberal Democrat	0.22
UKIP	
Other	0.04

(a)	Complete the table.	
		(2)
(b)	There are 15 000 people in the town. 8000 voted.	
	How many people in the town did not vote Conservative?	
	Answer	
		(3)
		(Total 5 marks)

Q20. (a)	A bag contains 3 red, 5 white and 8 blue counters. One counter is chosen at random.	
	What is the probability of choosing a blue counter?	
	Angwor	_
	Answer	
(b)	A different bag contains only black counters, pink counters and white counters. When one counter is chosen at random, each colour is equally likely. Write down two possible values for the total number of counters in this bag.	
		_
	Answer and	
(c)	Another bag contains only green counters and yellow counters. There are more than 10 counters in the bag. When one counter is chosen at random, the probability of choosing a green counter is $\frac{3}{4}$.	(2)
	Write down two possible values for the total number of counters in this bag.	

(2) (Total 6 marks)

Answer _____ and ____

Q21.

Lee works at a leisure centre.

(a) He surveys a sample of 40 children.

	Can swim	Cannot swim	Total
Children	24	16	40

The council claims that more than 2/3 of children in the area can	ı swim.
Do Lee's results support this claim?	
You must show your working.	
He also wants to know the proportion of all adults who can swin	n.
He surveys a sample of 50 adults at the leisure centre.	
State one way that Lee can make his sample more reliable.	
	(Total 4 m

<u>_</u>	2	•
IJ	~	۷.

Two ordinary fair dice are thrown. One dice shows a number greater than 3. The other dice shows a number less than 3.

Put these statements in order, starting with the least likely.

- A Both dice show an even number.
- **B** Both dice show an odd number.
- **C** One dice shows an odd number and one dice shows an even number.

You must show your working.

_		
Answer	 ,	
		(Total 3 marks)